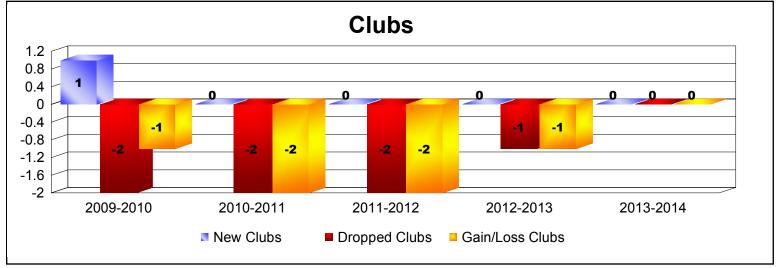
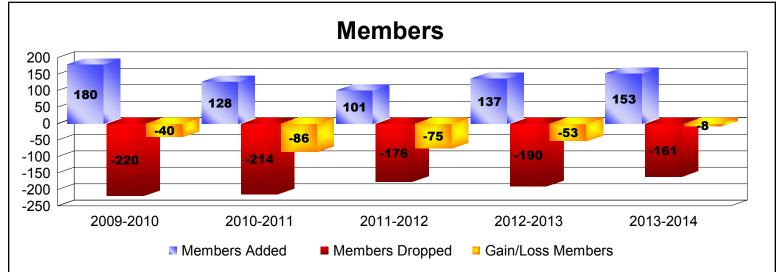
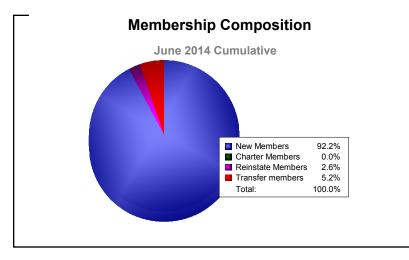
District 13 B

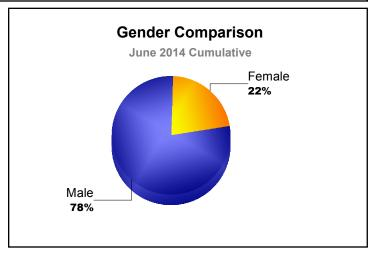
As of June 2014 Cumulative

Year	New Clubs	Dropped Clubs	Gain/ Loss Clubs	New Members	Charter Members	Reinstate Members	Transfer Members	Total Member Added	Total Members Dropped	Gain/ Loss Members
2009-2010	1	-2	-1	137	30	6	7	180	-220	-40
2010-2011	0	-2	-2	113	0	8	7	128	-214	-86
2011-2012	0	-2	-2	86	0	6	9	101	-176	-75
2012-2013	0	-1	-1	124	0	7	6	137	-190	-53
2013-2014	0	0	0	141	0	4	8	153	-161	-8
Average	0	-1	-1	120	6	6	7	140	-192	-52









MBR0065 Page 1 of 1 9/2/2014 12:28:31PM